

Creating a Financial Markets Infrastructure Leader of the Future

All share acquisition of Refinitiv



Disclaimer

This presentation contains 'inside information' as defined in the Market Abuse Regulation (596/2014).

No liability whatsoever is accepted and no representation, warranty or undertaking, express or implied, is or will be made by the London Stock Exchange Group plc ("LSEG") or any of LSEG's subsidiaries, respective legal or financial advisors or respective agents, being their directors, officers, employees, advisers, representatives or other agents, for any information, projections or any of the opinions contained in this presentation or for any errors, omissions or misstatements in this presentation. If any such representation, warranty or undertaking is given or made, such information must not be relied upon. None of LSEG, or any of LSEG's subsidiaries, respective legal or financial advisors or respective agents makes or has authorised to be made any representations or warranties (express or implied) in relation to any of the matters described herein (or otherwise referred to in the presentation) or as to the truth, accuracy or completeness of this presentation, or any other written or oral statement provided. This disclaimer does not exclude any liability for, or remedy in respect of, fraud or fraudulent misrepresentation.

This presentation shall not be deemed to be an offer to sell or invitation to invest in securities of LSEG, or any of its assets and no information set out in this presentation is intended to form the basis of any contract, investment decision or any decision to purchase or invest in any such assets. Recipients should rely solely on their own judgement, review and analysis in evaluating the information set out herein.

To the fullest extent permitted by applicable law, none of LSEG, or any of LSEG's subsidiaries, respective legal or financial advisors or respective agents undertakes any obligation to provide the recipient with access to any additional information or to update or correct any inaccuracies in or omissions from this presentation.

This presentation (together with any further verbal or written information) is being made on the condition that the information herein is disclosed on a confidential basis and is being given (together with any further information which may be provided to the recipient) on the condition that it is for use by the recipient for information purposes only (and not for the evaluation of any investment, acquisition, disposal or any other transaction) and that it shall not be passed to any other person or reproduced in whole or part, or any information herein otherwise disclosed, electronically or otherwise, and shall be returned along with any other copies at any time at the request of LSEG. Any failure to comply with these restrictions may constitute a violation of applicable securities laws.

These materials are not for general distribution, directly or indirectly, in or into the United States (including its territories and possessions, any State of the United States or the District of Columbia). These materials do not constitute or form a part of any offer or solicitation to purchase or subscribe for securities in the United States. LSEG's shares have not been and will not be registered under the US Securities Act of 1933 (the "US Securities Act") or under the securities laws of any state or other jurisdiction of the United States. Accordingly, LSEG's shares may not be offered, sold, resold, delivered, distributed or otherwise transferred, directly or indirectly, in or into the United States absent registration under the US Securities Act or an applicable exemption therefrom. There will be no public offer of LSEG shares in the United States in connection with the transaction referred to in this presentation and any LSEG shares issued in connection with such transaction will be made pursuant to an applicable exemption from, or in a transaction not subject to, the registration requirements of the US Securities Act.

This document (including the information incorporated by reference into this document) contains certain forward-looking statements with respect to the financial condition, results of operations and businesses of LSEG and Refinitiv, and certain plans and objectives of LSEG and Refinitiv with respect to the combined group following completion of the transaction. These forward-looking statements can be identified by the fact that they do not relate only to historical or current facts. Forward-looking statements often use words such as "anticipate", "target", "expect", "estimate", "intend", "plan", "goal", "hope", "continue", "believe", "aim", "will", "may", "would", "could" or "should" or other words of similar meaning or the negative thereof. Forward-looking statements at the presentation reflect beliefs and expectations of LSEG and involve risk and uncertainty because they relate to events and depend on circumstances that will occur in the future. As a result, you are cautioned not to place any undue reliance on such forward-looking statements. Forward-looking statements include, without limitation, statements relating to the following: (i) future capital expenditures, expenses, revenue, economic performance, financial conditions, dividend policy, losses and future prospects; (ii) business and management strategies and the expansion and growth of the operations of LSEG, and Refinitiv; and (iii) the effects of government regulation on the business of LSEG and Refinitiv. These forward-looking statements are not guarantees of future performance. Rather, they are based on current views and assumptions and involve known and unknown risks, uncertainties and other factors, many of what are outside the control of LSEG and Refinitiv and are difficult to predict, that may cause actual results, performance or developments to differ materially from any future results, performance or developments to them and expressly disclaims any obligation to update or revise any forward-looking statements contained herein to reflect any



LSEG H1 - Strong financial performance

Total income

+8%

£1,140m (2018 H1: £1,060m) Gross profit

+8%

£1,031m (2018 H1: £954m) Underlying expenses

-2%

on a constant currency basis, while investing for growth

£406m (2018 H1: £407m)

+14%

Adjusted EBITDA

£621m

(2018 H1: £544m)

AEPS

+13%

100.6p

(2018 H1: 88.7p)

Interim Dividend

+17%

20.1 p per share (2018 H1: 17.6p)

- Strong financial performance
- Continued good growth in Information Services and Post Trade
- Continue to make good progress towards achievement of financial targets
- FTSE Russell revenue up 9% to £315m
- Benchmarked AUM to FTSE Russell indices increased 9% to \$705bn
- LCH revenue up 12% to £266m driven by strong OTC volume growth notably in SwapClear
- Adjusted Operating profit up 11% to £533m with good cost control
- Leverage at 1.7x adjusted net debt: pro forma EBITDA



Contents

- Creating a financial markets infrastructure ("FMI") leader of the future
- 2. Refinitiv: a leading global provider of financial markets data, analytics and infrastructure
- 3. Industry defining transaction
- 4. Financial highlights
- 5. Management and governance



Key transaction terms

Purchase price

- All share transaction
- Enterprise value of approximately \$27bn with an equity value of \$14.5bn (1)
- Total new shares issued to Refinitiv shareholders will result in approximately 37% economic interest and less than 30% voting interest in LSEG
- Represents 2018 EV / Adjusted EBITDA multiple of 11.9x (2)

Management

- Combined business will be chaired by LSEG's Chairman Don Robert and led by LSEG's CEO David Schwimmer with David Warren as CFO
- Refinitiv's CEO David Craig will join LSEG's Executive Committee and continue as CEO of

Governance

- 3 new members to be added to the Board: 2 from Blackstone and 1 from Thomson Reuters LSEG will remain in compliance with the UK Corporate Governance Code following completion

Headquarters

- LSEG's global business continues to be headquartered in London

 LSEG will retain its Premium Listing on the Official List of the FCA and trade on London Stock

 Exchange plc's Main Market for listed securities



Page 6

Creates significant value and reshapes the industry

Transforms LSEG's position as a leading global financial markets infrastructure group

Ability to benefit from global growth opportunities with greater range of leading businesses and enhanced strategic balance

- Significantly enhances LSEG's customer proposition in data and analytics Combination of valuable datasets with extensive distribution and IP capabilities, boosting revenue opportunities
- Creates a global multi-asset capital markets business Adds high-growth execution venues in the two largest traded asset classes: FX and fixed income
 - Deepens and expands our shared core principles of customer partnership and open access

Continued partnership with customers to deliver innovative solutions across the financial markets value chain

Compelling financial profile: Sustainable growth and substantial synergies

- In excess of £350m cost and £225m revenue run rate synergies
- Revenue⁽¹⁾ CAGR of 5-7% targeted over the first three years post completion with c.70% recurring subscription-based revenue
- Over 30% adjusted EPS accretion in the first full year post completion and increasing in years 2 and 3

Note: These statements are based on non-IFRS financial projections on Refinitiv. These statements may be subject to amendment by LSEG in the Circular and Prospectus when based on Refinitiv financial projections under IFRS and / or IFRS-consistent accounting policies adopted by LSEG in its own internal Group projections

(1) Revenue excludes recoveries and includes treasury income and other income

Anticipating customer needs in the fast Stock Exchange Group evolving financial markets infrastructure landscape

Historic landscape

Geographic constraints

Significant overheads in processing of data

Voice trading in FX and fixed income markets

Individual asset class based trading and investing

Fragmented value chain

Future landscape

Global borderless trading

Automation and digitisation unlocking value from data

Electronification of all asset classes

Highly automated multiasset investment strategies

Coverage across value chain

Core capabilities of future FMI provider

GLOBAL FOOTPRINT

LEADING DATA &
ANALYTICS
CAPABILITIES

MULTI-ASSET COVERAGE

Open access to platforms and services



Positions LSEG for future growth

LSEG has successfully capitalised on structural trends in the past through M&A and organic strategies

Acquisition positions LSEG for growth in ongoing evolution of financial markets

- Shift to passives
- ETF growth
- Expanding index requirements and innovation

- Regulatory driven growth in post trade
- OTC clearing mandates introduced
- Driving margin and capital efficiencies
- Increased risk management transparency

- **Technology-enabled** innovation
- Automation and digitisation unlocking value from data
- Rising demand for data and analytics
- Commercialisation of proprietary and alternative data

- Multi asset investment and trading strategies
- Investor shift to multi asset portfolios
- Electronification of fixed income markets
- Increased importance of the buy-side

Globalisation of markets

Leading index and analytics business





Leading risk and balance sheet management offering



CC&G



Leading global financial markets infrastructure group











Creates a new global financial markets infrastructure leader





- A leading global financial markets infrastructure business
- Successful open access philosophy and customer partnership approach
- Systemically important, world-class businesses serving global customer base
- Leading global OTC clearer with over \$1,000tn of notional cleared in 2018: LCH
- Leading global multi-asset index company with \$15tn in AuM and \$705bn ETF AuM:
 FTSE Russell
- Leading European equities trading business
- Strong track record of top-line organic growth and strategic M&A



GLOBAL SCALE AND GEOGRAPHIC DIVERSIFICATION



WORLD CLASS DATA
CONTENT, MANAGEMENT
AND DISTRIBUTION
CAPABILITY



MULTI-ASSET CLASS
CAPITAL MARKETS
FUNCTIONALITY



- A leading global provider of data, analytics and financial markets solutions
- Open platform promoting partner community, solutions and efficiency
- Global reach and significant customer connectivity
- Best-in-class capabilities in data collection, management and distribution
- Leading trading venues in FX and fixed income: FXaII and Tradeweb
- 150,000 data sources, over 10,000 data partners and 24,000 developer community
- Significant recent investment to accelerate growth
- High quality, highly recurring subscriptionbased revenue base

2018 Revenue: £4.3bn (2)(3) 2018 Adj. EBITDA: £1.5bn (3)

2018 Revenue: £2.1bn (1) 2018 Adj. EBITDA: £1.1bn

Delivers attractive financial returns for shareholders



- Enhanced revenue (1)
 mix with attractive
 growth
- c.70% recurring subscription-based revenue up from c.40%
- 5-7% revenue CAGR targeted over the first three years post completion
- 2 Significant synergies
- Annual run rate cost synergies in excess of £350m
- Annual run rate revenue synergies in excess of £225m

3 Attractive returns

- Over 30% adjusted EPS accretion in the first full year post completion and increasing in years 2 and 3
- ROIC expected to exceed investment criteria in the 3rd year post completion
- Maintains current capital management framework
- 1.0 2.0x target leverage in 24-30 months post completion, from around 3.5x at completion
- Maintaining current progressive dividend policy
- 5 Committed, long-term new shareholders with interests fully aligned

Refinitiv: a leading global provider of financial markets data, analytics and infrastructure

A leading financial markets data and infrastructure provider serving over 40,000 customers in 190+ countries

	a, distributions and wor	•	V	enues	Risk	
DATASTREAM	EIKON	IBES	FXall	FX Matching	WORLD-CHECK	
WM/REUTERS .		PER FXT	₹Tr	adeweb		EDD
FX BENCHMARK	LIPPER	ГЛІ	BETA	REDI	CONNECTED RISK	

Refinitiv Data Platform (1)

Open data platform and core capabilities in data collection, integration, distribution & management to power financial markets

- Financial, company, economic, commodities, deals and 'alternative data'
- Content workflow and analytics
- Benchmarks and indexes, pricing, reference and entity data
- Strategic workflow solutions such as FXT, REDI, AlphaDesk, etc.
- Ownership of proprietary data content (e.g. Lipper, ESG, financial crime, venue data)
- Messaging and collaboration services
 - £3.2bn revenue in 2018 (2)(3)
- Leading data & analytics business with significant global reach and connectivity

- FX venues FXaII, Matching
- Fixed income venues Tradeweb
- BETA trade processing in Wealth

- Anti-financial crime data and solutions
- KYC/AML financial crime data and solutions
- Legal entity identifiers
- Enhanced due diligence services for customer and supplier screening

£0.8bn revenue in 2018 (2)(3)

Leading FX, fixed income and multi asset trading venues

£0.3bn revenue in 2018 (2)(3)(4)

Leading Risk business providing innovative products to corporates

Note:

⁽¹⁾ Refinitiv Data Platform was formerly known as Elektron Data Platform

⁽²⁾ Revenue adjusted for business not transferred and excluding recoveries

⁽³⁾ Refinitiv's performance for the 12 months to 31 December 2018 has been translated from USD to GBP using an FX rate of 1.34

⁽⁴⁾ Risk includes Risk & Other



Open architecture, leading data platform



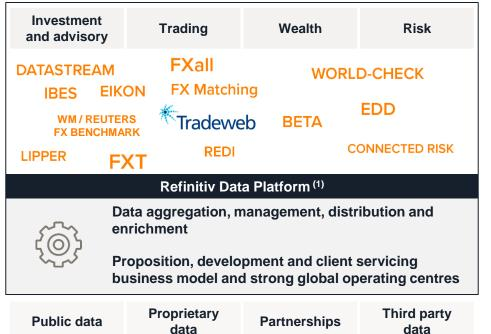
Data integrated into customer work flows

through open API feeds, desktop solutions or via private and public cloud



(1) Refinitiv Data Platform was formerly known as Elektron Data Platform

40,000 customers across 4 key communities





Synergistic Ecosystem

with content creation and data enhancement from platform usage across communities



150,000 data sources, over 10,000 data partners, 400,000 end users and consumed by machines globally (24,000 developer community)

Core capabilities in data and analytics

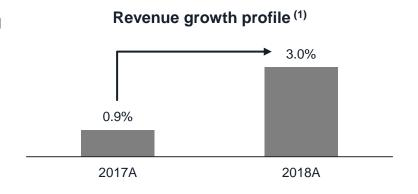
with access to and ownership of proprietary content sets (e.g. ESG, financial crime, advanced analytics, FX and FI, pricing and reference data)

Accelerating revenue growth and improving efficiency



Acceleration of revenue growth

- Expanded data platform capabilities including cloud distribution
- Improved sales force and service effectiveness driving product retention
- New content sets, derived content and analytics capabilities (e.g. ESG data)
- Improved agility and speed to market
- Investment in emerging and frontier market content sets and workflow



Operating efficiency

- On track to achieve \$650m run-rate savings by end of 2020 – clear roadmap to all savings
- Reduction in operating layers and leveraging operational centres
- Technology modernisation, content automation and operating cost reduction
- Procurement and real estate savings



Industry defining transaction



Creates significant value and reshapes the industry

- Transforms LSEG's position as a leading financial markets infrastructure group, expanding its global footprint and accelerating its strategy
- Significantly enhances LSEG's customer proposition in data and analytics, accelerating opportunities in valuable IP and innovative new services
- Creates a global multi-asset capital markets business with the addition of high growth foreign exchange and fixed income venues
- Deepens and expands our shared core principles of customer partnership and open access

Positions LSEG for future growth in the fast evolving financial markets infrastructure landscape

Creates a global FMI leader

#1 Listed FMI business by revenue

Top 3 Global index provider by AuM

Top 2 Global data provider by revenue

90%+ Share of clearing notional value

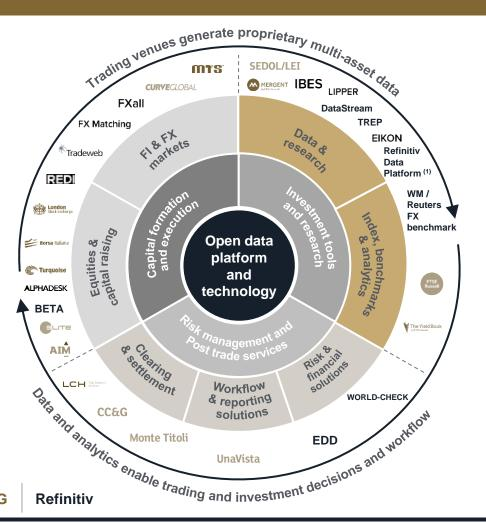
Top 3 FX trading venue by volumes

#1 European equities trading business



Transforms LSEG's position as a leading financial markets infrastructure group





Provides proprietary content and extensive data management capabilities

- Enables expansion of fixed income and ESG index business
- Development of high value analytics
- Unlocks value in post trade data
- Adds data-enabled services to support issuers

Creates a multi-asset capital markets offering

- Diversifies into a new asset class of foreign exchange
- Transforms LSEG's offering in fixed income
- Complements existing capital formation and execution business

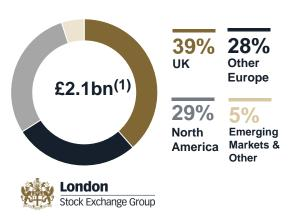
LSEG

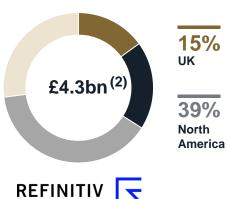
1

Creates a global footprint with significant growth opportunities



2018 Revenue diversification





18%

Other

Europe

Emerging

Markets &

Other



23% 21% Other Europe

36% North

America

Emerging Markets & Other

Growth opportunities in existing and new geographies

- Growth and scale in the US the world's largest financial market
- Expands LSEG's existing position in Asia, particularly China
- Growth in emerging markets where Refinitiv has a significant presence
- Global servicing capability aligned to customers' global operating model

Note: Certain figures contained in this presentation, including financial information, have been subject to rounding adjustments. Accordingly, in certain instances, the sum or percentage change of the numbers contained in this presentation may not conform exactly with the total figure given

⁽¹⁾ LSEG revenue includes treasury income and other income

⁽¹⁾ EDGE revenue includes income and untermome and untermome (2) Refinitiv revenue adjusted for business not transferred and excludes recoveries. Refinitiv's performance for the 12 months to 31 December 2018 has been translated from USD to GBP using an FX rate of 1.34

A leading index and analytics business and a global data platform





REFINITIV -





REFINITIV DATA PLATFORM(1)

DATASTREAM

IBES

WORLD-CHECK

FXT

TREP

Leading
multi-asset
global index
business

\$15tn

Assets benchmarked to FTSE Russell indexes

\$3.5tn

Fixed income assets benchmarked

First class analytics capabilities

80m

Calculations every 24 hours on Yield Book

>25 years

Fixed income analytics history

Key growth driver

17%

ETF AUM growth over last 3 years

22%

FTSE Russell revenue CAGR in the last 3 years

High value proprietary and third party content sets

capabilities

distribution

Global

FX and fixed income pricing, earnings estimates, ESG, reference data, entity data, company research

Leading data management & aggregation

Open and efficient platform

24,000 Developers

10.000

Data partners

Data sources

150.000

190+ Countries

400k End users

Data and analytics key to digitisation of financial markets infrastructure

2

Transforms customer proposition in data and analytics





Adds attractive data businesses

- Leading businesses in high growth segments (e.g. wealth management advisory, risk management, benchmarks)
- Open data platform with extensive proprietary and third party data content

2

Enables continued index growth

- Multi-asset index capabilities
- Create new indexes and analytics products based on Refinitiv data sets
- Acceleration of ESG index development

Distribution to broader customer base

(3

- Open platform based approach with 400k end users
- Cross-sell via strengthened global salesforce (~30% in Asia)
- Global customer service capabilities

Innovation through new data-enabled services

- Create new data enabled services in growth areas
- Improved post trade efficiency
- Increased transparency for issuers and investors

Drives continued growth and recurring subscription-based revenue

Adds high-growth execution venues in the two largest traded asset classes: FX and fixed income

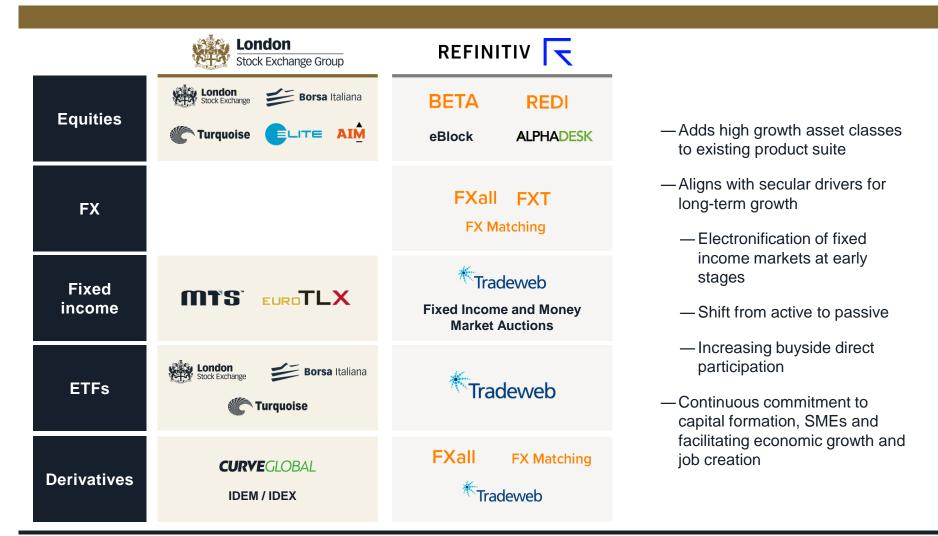
	Foreign exchange FXall FX Matching	Fixed income Tradeweb	
Market size / opportunity	— Global ADV traded: \$6.7tn — Refinitiv '16-'18 ADV CAGR: c.8%	— Global ADV traded: \$4.0tn — Refinitiv '16-'18 ADV CAGR: c.30%	
Products served	FX FX FX FX spot swaps forwards options	Rates Credit Money FI markets derivatives	
Key statistics	500+ currency pairs >2,000 clients >120 countries	>40,000 daily trades in 2018 >2,000 clients >60 countries	
Growth trends	 Growth of dealer-to-client venues (in particular Multi Dealer Platforms) Increased electronification Regulatory requirements promoting transparency Increased globalisation of trade and overseas investment 	 Increased electronification Expanding government and corporate debt pool Emerging market opportunity (e.g. China) Expansion of fixed income assets into alternative, sustainability, ETFs 	

London

3

Creates a diversified multi-asset capital markets business







We share core principles of open access and customer partnership







Open access

Customers should have the choice of where they place their business

- Provide access to all markets and products for a wide range of users including competitors' venues and platforms
- LCH provides clearing services to a number of external equities, derivatives and fixed income trading venues
- FTSE Russell licenses its indexes to a range of exchange operators globally

- A leading open access data platform distributing proprietary and third party content and applications
- OMS / EMS provide open access to multiple trading venues ⁽¹⁾
- PermID, data tagging platform, to integrate dispersed data sets

Customer partnership

Strategic alignment to the interests of customers is central to supporting long-term value creation

- Shared ownership, governance and development of businesses in partnership with customers enabling product innovation and rapid adoption of new products
- LCH, Turquoise, CurveGlobal and MTS are all examples of this and customers play an active role in shaping the services offered
- Operate businesses in partnership with customers
- Third party content and applications, with open APIs
- Leading development platform, App Studio and integration tools



Diversifies customer network with increasing touchpoints across customer base





REFINITIV

Expanded

20 / 20

Top ETF issuers

Top 10

Investment banks

400k+

End users

40,000+

Customers

client base

98 / 100

Top asset managers

>70%

Of largest Group clients take up index and data products

Sell-side, buyside and corporates

Broad customer base

5,000+

Investment firms and hedge funds

Global operations with increasing scale ~\$15tn

Assets benchmarked to FTSE Russell indexes

>\$1,000tn

cleared in OTC markets in 2018

100 +

Issuers on LSEG operate in over 100 different countries

~\$705bn

ETF AuM benchmarked

190 +

Countries in which Refinitiv operates

11m+

Daily messages on Refinitiv platform

>\$1.1tn

FX and fixed income volumes traded per day

10,000

Data partners globally

Financial highlights



Delivers attractive financial returns for shareholders

- High quality revenue (1) mix with attractive growth
- High quality business mix increasing recurring subscription-based revenue from c.40% to c.70%
- Revenue CAGR of 5-7% targeted over the first three years post completion
- Strong geographic diversification and broader customer reach

- 2 Significant synergies
- Annual run rate cost synergies in excess of £350m to be achieved by end of year 5
- Annual run rate revenue synergies in excess of £225m to be achieved by end of year 5

3 Attractive returns

- Target adjusted EBITDA margin of around 50% in the medium term post completion⁽²⁾
- Delivers enhanced returns for shareholders, with over 30% adjusted EPS accretion in the first full year post completion and increasing in years 2 and 3
- Expected to deliver a ROIC that exceeds LSEG's investment criteria in the 3rd year post completion
- Maintains current capital management framework
- 1.0 2.0x target leverage in 24-30 months post completion, from around 3.5x at completion
- Continuation of LSEG's progressive dividend policy



Multiple engines to drive revenue growth



5-7% revenue⁽¹⁾ CAGR targeted over the first three years post completion

1 Continued strong LSEG organic growth

- Continued strong growth in FTSE Russell and post trade supported by structural drivers
- Maintain customer partnership approach to drive innovation

Accelerating growth at Refinitiv due to ongoing transformation

- Expansion of content and platform upgrades following recent investment
- Increased salesforce and customer service effectiveness after reorganisation
- A number of ongoing initiatives including ondemand data services, cloud distribution, etc.

Continued strong growth in FX, fixed income and risk

- Leading high growth execution venues in FX and fixed income
- Benefits from ongoing electronification
- Regulatory-driven growth in KYC and Risk services

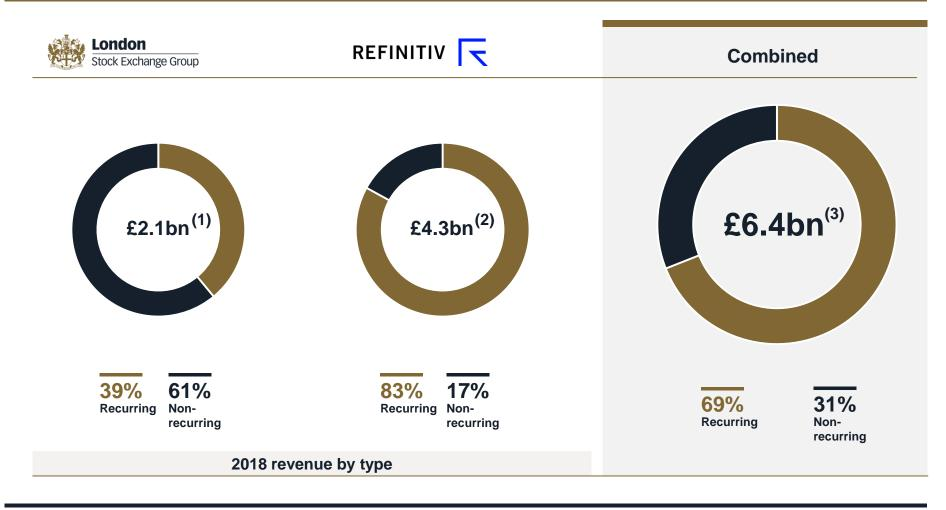
4 Realisation of revenue synergies

- Cross-sell of products and services to a complementary customer base
- Creation of new and enhanced offering combining IP with best-in-class data management capabilities



Significantly enhances business mix with larger proportion of recurring subscription-based revenue





(1) LSEG revenue includes treasury income and other income

(2) Refinitiv revenue adjusted for business not transferred and excludes recoveries. Refinitiv's performance for the 12 months to 31 December 2018 has been translated from USD to GBP using an FX rate of 1.34

(3) In accordance with the Listing Rules, the Circular and Prospectus when published will include pro forma financial information on the Combined business based on IFRS. Such information will differ from the illustrative pro forma information set out above



Delivers annual run rate revenue synergies in excess of £225m





60%

Cross- Selling & Distribution (1)

10%

New Products (1)

30%

Enhanced Products (1)

Synergies	Target run rate phasing	
Year 3	60%	
Year 5	100%	

One-time cash costs to achieve: c.£180m

Cross-selling and distribution

- Distribution of Yield Book analytics via Refinitiv platform
- Distribution of Refinitiv pricing and reference data to LSEG index customers
- LSEG index distribution via Refinitiv platforms
- Utilise Refinitiv's global salesforce to introduce LSEG services to new customer segments such as wealth management advisory and corporates

Enhanced products

- Enhanced LSEG issuer services through addition of Refinitiv data
- Enhanced LCH valuation, margin and capital optimisation tool using Refinitiv data
- Refinitiv indexes and benchmarks (including WM/Reuters FX benchmarks) enhanced through LSEG index expertise

New products

- Extended LSEG ESG index and analytics services based on Refinitiv data
- Extended suite of LSEG fixed income indexes utilising Refinitiv pricing and reference data

5 year run rate revenue synergies represent c.3.5% of combined 2018 revenue (2)



Aligned efficiency initiatives support annual run rate cost synergies in excess of £350m





50%

Corporate & Employee-Related Efficiencies (1)

30% Technology (1)

20%

Property & Other (1)

Synergies	Target run rate phasing
Year 1	25%
Year 3	70%
Year 5	100%

One-time cash costs to achieve: c.£550m (1.6x run rate)

Cost synergies delivered through wide ranging efficiency programme:

- Corporate and employee-related efficiencies:
 Removing duplication and leveraging wider
 geographic footprint, while continuing to invest in
 growth; delayering, capturing associated flow-through
 to variable compensation
- Technology: De-duplication of services and applications while adopting the best of both organisations' capabilities and maintaining resiliency, data centre rationalisation
- Property and other: Consolidation of property footprint in common locations, seeking economies of scale on supplier contracts, depreciation benefits from technology and property de-duplication

These synergies are separate from and in addition to Refinitiv's previously announced and ongoing \$650m cost savings programme

LSEG and Refinitiv have a strong track record of execution and creation of shareholder value



Delivers attractive returns for shareholders and maintains current LSEG capital management framework

Financial targets

Revenue Growth	5-7% revenue CAGR targeted over the first three years post completion (1)
EBITDA Margin	Target adjusted EBITDA margin of around 50% in the medium term post completion (2)

Returns

Accretion	Over 30% adjusted EPS accretion in the first full year post completion and increasing in years 2 and 3 Refinancing existing Refinitiv debt expected to materially reduce combined interest expense
ROIC	Expected to deliver a ROIC that exceeds LSEG's investment criteria in the 3 rd year post completion

Capital management framework

Leverage	Leverage around 3.5x net debt / adjusted EBITDA at completion		
Leverage	1.0 – 2.0x target leverage in 24-30 months post completion		
Dividend	Continuation of progressive dividend policy		
Ratings	Target to maintain strong investment grade rating		

Management and governance



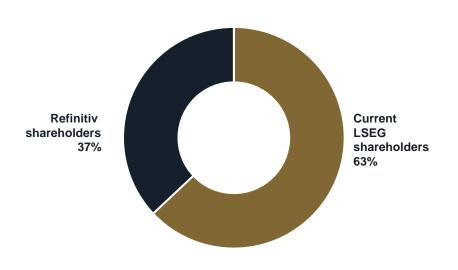
Management and governance

Management	 Combined business will be chaired by LSEG's Chairman Don Robert and led by LSEG's CEO David Schwimmer with David Warren as CFO Refinitiv's CEO David Craig will join LSEG's Executive Committee and
Board composition	— 3 new members to be added to the Board: 2 from Blackstone and 1 from Thomson Reuters — LSEG will remain in compliance with the UK Corporate Governance Code following completion
Headquarters	 — LSEG's global business continues to be headquartered in London — LSEG will retain its Premium Listing on the Official List of the FCA and trade on London Stock Exchange plc's Main Market for listed securities
Integration	— An integration committee, led by David Schwimmer, will be established post completion with representation from LSEG and Refinitiv

Committed, long-term new shareholders with interests fully aligned



Post transaction shareholding structure



- —Lock-up for the first 2 years post completion
- —Thereafter, ability to sell:
 - —1/3 in year 3 post completion
 - -1/3 in year 4 post completion
 - -1/3 in year 5 post completion

Standstill restrictions

Lock-up period

 Standstill to apply for so long as Refinitiv shareholders hold 10% or are represented on the Board

- Shareholder voting
- —Refinitiv shareholders are committed to voting with the Board on all shareholder resolutions whilst represented on the Board, other than resolutions relating to:
 - —Significant transactions
 - —Certain non pre-emptive issues
 - Recommended change of control transactions

Transaction creates significant value and reshapes the industry



- Transforms LSEG's position as a leading financial markets infrastructure group, expanding its global footprint and accelerating its strategy
- 2 Significantly enhances LSEG's customer proposition in data and analytics, accelerating opportunities in valuable IP and innovative new services
- Creates a global multi-asset capital markets business with the addition of high growth foreign exchange and fixed income venues
- Deepens and expands our shared core principles of customer partnership and open access

Creating a financial markets infrastructure leader of the future

Appendix



Transaction terms

Structure and Purchase Price	— All share transaction — LSEG to acquire Refinitiv for an enterprise value of approximately \$27bn, with an equity value of \$14.5bn (1)
Pro Forma Ownership	 New shareholders will receive c.204.4m shares based on VWAP share price of \$71.12 (2) from 1st July to 26th July, 2019 Total new shares issued will represent an economic interest equal to approximately 37% of LSEG, and less than 30% of the total voting rights
Standstill & Lock-Up	 Refinitiv shareholders will be subject to a lock-up for the first 2 years post completion during which they will not be permitted to sell any of their shares in LSEG (other than c.5.8m shares that will be freely tradable) In years 3 and 4 post completion, Refinitiv shareholders will become entitled to sell 1/3 in each year and in year 5 the lock-up ends. Any disposals of shares by Refinitiv shareholders once released from lock-up will be subject to orderly marketing restrictions A standstill restriction will also apply to Refinitiv shareholders until 3 years post completion (and thereafter for so long as they hold at least 10% or more of the issued share capital of LSEG or are represented on the LSEG Board)



Timetable

Announcement	Announcement of transaction: 1 August 2019		
Publication of circular and shareholder vote	Publication of Circular and shareholder vote during Q4 2019		
Publication of prospectus	Publication of Prospectus in H2 2020		
Regulatory & antitrust approvals	Antitrust and other regulatory approvals from US, UK, EU and other authorities		
Completion	Expected by end of 2020		

Illustrative Revenue and EBITDA for LSEG and Refinitiv



	2018		_	2018
	Refinitiv (\$m) ⁽¹⁾	Refinitiv (£m) (1)(2)	Constant Currency	LSEG (£m) (3)
\$m / £m	US GAAP	US GAAP	'17/'18 Growth	IFRS
Revenue	6,287	4,692	2.5%	2,135
Adjusted revenue excluding recoveries	5,743 (4)	4,286 (4)	3.0%	2,135
EBITDA	1,635	1,220		1,045
Adjusted EBITDA	2,054 (5)	1,533 ⁽⁵⁾		1,066
Adjusted EBITDA margin	36% (6)	36% (6)		50%
% of recurring revenue	83%	83%		39%

Note: These statements are based on non-IFRS financial projections on Refinitiv. These statements may be subject to amendment by LSEG in the Circular and Prospectus when based on Refinitiv financial projections under IFRS and / or IFRS-consistent accounting policies adopted by LSEG in its own internal Group projections

(2) Refinitiv's performance for the 12 months to 31 December 2018 have been translated from USD to GBP using an FX rate of 1.34

⁽³⁾ Revenue includes treasury income and other income

⁽⁴⁾ Adjusted revenue excluding recoveries also excludes businesses not transferred

Page 39

⁽¹⁾ Refinitiv financials for the twelve months ended 31 December 2018 are calculated as the addition of the financials for the nine months ended 30 September 2018 and the three months ended 31 December 2018

 ⁽⁵⁾ Adjusted EBITDA excludes Refinitiv set up costs, non-underlying costs related to the separation and businesses not transferred
 (6) Adjusted EBITDA margin calculated as adjusted EBITDA over adjusted revenue excluding recoveries



Refinitiv products overview (non exhaustive)

Product	Relevant Refinitiv proposition group	Description
AlphaDesk	Venues	A cloud-based Order Management System (OMS) offering order and portfolio management, risk, and compliance solutions for buy-side clients
Benchmarks & indexes	Data, distribution, analytics and workflow	Benchmarks: provide several benchmark products, including WM/Reuters FX benchmarks indexes: provide a range of index solutions for benchmarking or the development of investment vehicles, including a custom index service (including IP creation, data & calculation, regulatory & reporting, and marketing & licensing offerings)
ВЕТА	Venues	Suite of products that enables customers to manage the daily tasks of their brokerage business. Provides both brokerage and transactions processing capabilities (incl. API access to core brokerage processing data)
Connected Risk	Risk	Compliance software platform that delivers an enterprise wide view of Risk. Risk management through flexible set of online tools, enabling users to build tailored applications to meet their own specific needs. These tools underpin the Audit Management, Compliance Management, Model Risk Management, Policy Management, Risk Management and Regulatory Change Management products
Datastream	Data, distribution, analytics and workflow	The world's most comprehensive financial time series database with over 35 million individual instruments or indicators across all major asset classes, including 8.5 million active economic indicators. Datastream provides robust analysis tools, intuitive charting application as well as seamless MS Office integration
eBlock	Venues	A strategic partnership between Plato Partnership and Tradeweb. The Tradeweb Plato eBlock allows participants to source and aggregate broker principal risk liquidity, addressing buy-side concerns over market fragmentation, providing the buy-side with direct control over their execution and offering both the buy- and sell-side the opportunity to match, negotiate and execute with ease and certainty on a regulated venue
Eikon	Data, distribution, analytics and workflow	A desktop / GUI solution for accessing and analysing both real-time and historical data, enabling and supporting financial markets transactions, and allowing users to connect with the financial markets community. Its analytics and data visualization tools help its users make more efficient trading and investment decisions across asset classes including commodities, derivatives, equities, fixed income, and foreign exchange. Eikon is an open platform, customizable to the individual needs of a financial professional or institution. Eikon is interoperable with REDI, Refinitiv's equities and options trading platform, and FXall and FX Trading (FXT), Refinitiv's foreign exchange trading platforms. Users can create their own customizable applications or download third-party applications that are fully integrated and interoperable with Eikon content
Enhanced Due Diligence (EDD)	Risk	Provides detailed integrity and advanced background checks on entities and individuals
FXT	Data, distribution, analytics and workflow	FXT is a desktop solution which offers a single point of access to the industry's largest collective independent pool of FX liquidity, including FXall and Matching



Refinitiv products overview (non exhaustive)

Product	Relevant Refinitiv proposition group	Description
FX Solutions – FXall, Matching	Venues	FXall is a market leading multibank FX platform with average daily volumes of approximately \$200bn. It connects customers with all types of FX market participants, including banks, hedge funds, and corporations and is integrated into every order management system in the market Matching is a central limit order book and long-standing leader in the FX market, anonymously connecting participants to trade in over 80 different currency pairs. All of Refinitiv's FX solutions are complemented by Eikon, Refinitiv's financial desktop platform that offers market leading news and analysis for the FX market, as well as charting capabilities and economic data that can be integrated into the FX trading workflow
I/B/E/S Estimates	Data, distribution, analytics and workflow	Provides estimates data shown at a sector level across 22,000 active companies, over 18,000 analysts, and via 260+ measures
KYC as a Service	Risk	KYC as a Service delivers identity data that is verified to a global KYC policy standard. It uses trusted legal entity information from authoritative sources in over 190 countries and 60 languages. It offers a complete client identity, verification, including ultimate beneficial ownership unwrapping, and ongoing screening of all related parties to accelerate client on-boarding. It covers 41 jurisdictions and has been stress tested with regulators and over 100 financial institutions globally. The simple-to use platform enables market participants to proactively manage their due diligence documentation to meet a broad scope of regulatory demands and control who sees their information. KYC as a Service has attained a Type II ISAE 3000 standard and adheres to other regulator outsourcing guidelines. It is delivered either via web-based portal or API
Lipper	Data, distribution, analytics and workflow	Independent fund performance data and tools for fund research with global coverage, providing insight on mutual funds, retirement funds, pension funds, ETFs, insurance products and fund fees and expenses
PermID	Data, distribution, analytics and workflow	Open, permanent, and universal identifiers for data that complement other identifiers (e.g. ISINs, LEIs), providing identification across a wide variety of organizations, instruments, funds, issuers, and people. PermIDs connect data sets in the Refinitiv information model.
Recoveries & royalties	NA	Not a Refinitiv product – represents a revenue line reflecting data purchased by third parties on behalf of clients
Refinitiv Data Platform ⁽¹⁾	Data, distribution, analytics and workflow	Refinitiv Data Platform enables customers to access all the data and analytics they need to power their applications from a single source, with the ability to integrate their own data using the platform capabilities. As financial firms build smarter machines to move faster, innovate and succeed, Refinitiv Data Platform offers a simple way to access Refinitiv's comprehensive data, and the analytics tools to turn data into insight, offering a range of delivery options including via the cloud to distribute information to wherever customers need it. This includes a wide range of cross-asset market and pricing data, providing over 7 million price updates per second for over 70 million instruments and 10 billion bytes of real-time pricing data daily. It also provides historical data on 35 million individual instruments or indicators across all major asset classes with up to 65 years of history
REDI	Venues	Order routing platform for global equities, futures & options, providing users with access to executing brokers as well as prime and clearing brokers



Refinitiv products overview (non exhaustive)

Product	Relevant Refinitiv proposition group	Description
Thomson ONE (wealth Desktop)	Data, distribution, analytics and workflow	Thomson ONE provides a comprehensive front office solution for wealth management. It includes customizable book of business dashboards, and a sales proposal module allowing advisors to rapidly create multi-asset investment proposals using analysis tools integrated with Lipper fund performance data. The financial planning module makes it simple for advisors to develop plans focused on client goals, and the solution combines analysis and reporting with powerful asset allocation tools for ongoing portfolio management. Finally, real-time market data, news and commentary keep customers abreast of the latest developments. Our comprehensive solution enables data connections through intelligent tagging and knowledge graphs to uncover hidden connections and insights, empowering advisors and adding client value
Tradeweb	Venues	Tradeweb Markets builds and operates many of the world's most efficient financial marketplaces, providing market participants with greater transparency and efficiency in fixed income, derivatives and ETFs. Focused on applying technology to enhance efficiency throughout the trade lifecycle, Tradeweb pioneered straight-through-processing in fixed income and now supports marketplaces for more than 25 asset classes with electronic execution, processing, post-trade analysis and market data in an integrated workflow. Tradeweb Markets serves the dealer-to-customer markets through the Tradeweb institutional platform, wholesale trading through Dealerweb, and the U.Sbased retail fixed income community on Tradeweb Direct. Customers rely on Tradeweb to drive the evolution of fixed income and derivatives through flexible trading architecture and more efficient, transparent markets
Thomson Reuters Enterprise Platform (TREP)	Data, distribution, analytics and workflow	Market data distribution platform to control data flow and support web-based applications
World-Check	Risk	World-Check is a source of risk intelligence data which helps organisations across the world meet their regulatory obligations, make informed decisions about who they do business with and help prevent themselves from inadvertently being used to launder the proceeds of financial crime or association with corrupt business practices. World-Check monitors a huge range of public sources including more than 600 sanctions, regulatory and law enforcement lists, thousands of media sources, as well as company information and regulatory filings, to ensure its data is accurate and upto-date. Data can be accessed using purpose-built screening platforms, APIs and selected partner software



Contacts

Paul Froud Head of Investor Relations

Tel: +44 (0)20 7797 1186 email: pfroud@lseg.com

Gaurav Patel Investor Relations Manager

Tel: +44 (0)20 7797 1154 email: gpatel@lseg.com

Ian Hughes Investor Relations Executive

Tel: +44 (0)20 7797 3334 email: ihughes@lseg.com

London Stock Exchange Group plc 10 Paternoster Square London

For information on the Group:

www.lseg.com

FC4M 7IS

