

Pegasus

The online ISIN application system Step 3: Security Step 4: Confirmation June 2017 – Version 1.1

Disclaimer

London Stock Exchange Plc ("LSE Plc"), acting in its capacity as the National Numbering Agency ("NNA") for the United Kingdom and a full member of the Association of National Numbering Agencies ("ANNA"), is the sole issuer of Great Britain (GB), Jersey (JE), Guernsey (GG) and the Isle of Man (IM) International Securities Identification Numbers ("ISINs") pursuant to ISO 6166.

LSE Plc shall conduct appropriate due diligence on any request for an ISIN. The determination of whether a security is eligible for an ISIN and whether the requestor has supplied appropriate documentation shall be made by LSE Plc in its sole discretion and any such determination shall be final.

LSE Plc shall have no liability in connection with a determination that a security is or is not eligible for an ISIN. The allocation of an ISIN to a particular security is not intended to be and should not be construed as an endorsement of such security or an opinion as to the legal validity of such security.

LSE Plc does not guarantee the accuracy, adequateness or completeness of any data associated with the ISIN and shall not be liable or responsible for any errors or omissions or for the results obtained from the use of any ISIN.

By submitting a request for an ISIN, the applicant: (a) warrants that it has the legal authority to request an identifier on behalf of the issuer of the security that is the subject of the ISIN; (b) warrants that all information supplied shall be true and correct in all material respects; and (c) acknowledges and agrees to this disclaimer.

Contents

57.	Progress tracker: Step 3: Security	4
58.	Security details	4
59.	Security details (continued)	5
60.	Security details (continued)	6
61.	Security details (continued)	7
62.	Security details (continued)	8
63.	Security details (continued)	9
64.	Security details (continued)	10
65.	Security details (continued)	11
66.	Upload supporting documents	12
67.	Document upload	13
68.	Secure encryption	14
69.	pTools notarisation	15
70.	Upload intermediaries' details	17
71.	Intermediary details upload	18
72.	Intermediary details upload (continued)	19
73.	Generating CFI codes	20
74.	Generating CFI codes (continued)	21
75.	Generating CFI codes (continued)	22
76.	Generating CFI codes (continued)	23
77.	Generating CFI codes (continued)	24
78.	Generating CFI codes (continued)	25
79.	Generating CFI codes (continued)	26
80.	Generating CFI codes (continued)	27
81.	Generating CFI codes (continued)	28
82.	Generating CFI codes (continued)	29
83.	Once your CFI codes have been generated	30
84.	Add new security	31
85.	Terms & conditions	32
86.	ISIN application submission	33
87.	Confirmation	34
88.	PDF download	35
89.	PDF download (continued)	36

57. Progress tracker: Step 3: Security

Figure 5.1

London Stock Exchange	PEGASUS	Online ISIN Application Form			Ø
	Requester	Issuer	Security	Confirmation	

Your application has now reached Step 3: Security.

58. Security details

Figure 5.2

London Stock Exchange	PEGASUS	Online ISIN Application Form			
	Requester	Issuer	Security	Confirmation	
	1	2	3	4	
All items	s marked with an asterisk(*)	are mandatory			
	SE	CURITY DETAILS			
		CURITY DETAILS		Ø	
				0	
	Your	Reference: of Security:		0	
	Your	Reference:	ck	0	

Enter your reference in the appropriate field.

Figure 5.3

Have ISINs previously been allocated to this Iss London Stock Exchange Plc?: *	uer by the
Yes	
◯ No	
Can this ISIN be made public?: *	
• Yes	
◯ No	
Is this issue Regulated by a recognised Financi	al Authority?: *
Yes	
◯ No	
Which Authority?: *	0
1	

- If London Stock Exchange Plc. has previously allocated ISINs to the Issuer, please click the "Yes" radio button. If not, click "No".
- If the ISIN can be made public, please click the "Yes" radio button. If not, click "No".
- If this Issue is regulated by a recognised Financial Authority, please click the "Yes" radio button. If not, click "No".
- If you selected "Yes", enter the name of the authority in the field provided.

Euroclear UK & Ireland ONLY	-	
Please Select		
Euroclear UK & Ireland ONLY		
Euroclear UK & Ireland & Other CSD/ISD Euroclear (Luxembourg)		
Other CSD		
Depository Trust & Clearing Corporation (DTCC) Private		
Issuer Name:		
Country of Incorporation:		
Country of Incorporation: GB		
	0	
GB	0	
GB Security Form: *	Ø	
GB Security Form: • Registered	Ø	

Select where the security is being deposited from the drop-down menu.

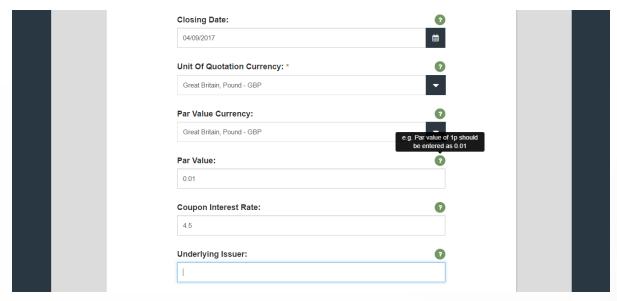
Figure 5.5			
	Where is the security being Deposited?:		
	Euroclear UK & Ireland ONLY	-	
	Settlement Type:	_	
	Electronic Settlement	-	
	Please Select Electronic Settlement		
	Other		
	Country of Incorporation:		
	GB		
	Security Form: *	0	
	Registered		
	Bearer		
	Country Of Register: *	0	
	Not any country (I.e.Bearer) - ZZ	-	

Select settlement type – Electronic Settlement or Other – from the drop-down menu.

Figure 5.6			
	Where is the security being Deposited?:		ĺ
	Euroclear UK & Ireland ONLY	-	
	Settlement Type:		
	Other	-	
	Please Specify:	0	
	Issuer Name:		
	Country of Incorporation: GB		
	Security Form: *	0	
	Registered		
	Bearer		

- If the settlement type is "Other", specify it in the field provided.
- Issuer Name and Country of Incorporation will populate automatically according to your previous entries.
- Click on the appropriate radio button to indicate whether the security form is "Registered" or "Bearer".

Figure 5.6



- Select the closing date from the pop-up calendar.
- Select the unit of quotation currency from the drop-down menu.
- Select the par value currency from the drop-down menu.
- Enter the par value expressed as a decimal.
- Enter the coupon interest rate as a decimal.
- Enter the full name of the underlying issuer.

Figure 5.7

Fu	II Underlying Issuer name
Underlying Issuer:	0
Underlying ISIN:	0
Activation Date:	0
05/05/2017	m
Restrictions:	2
🔘 144A	
◯ RegS	
○ None	
Original Place of Listing or in absence of that the Place of Trade: *	0
Please Select	-

Enter the underlying ISIN for this security.

Select the activation date from the pop-up calendar.

Select applicable restrictions.

Select place of listing or place of trade from the drop-down menu.

Fig	ure	5.8

Original Place of Listing or in absence of that the Place of Trade: $\ensuremath{^*}$?
Great Britain - XLON - LONDON STOCK EXCHANGE, THE	-
MIC (Market Identification Code): *	0
Great Britain - XLON - LONDON STOCK EXCHANGE, THE	-
Class:	
Series:	
Tranche:	

- Select the Market Identification Code (MIC) from the drop-down menu.
- Enter class.
- Enter series.
- Enter tranche.

66. Upload supporting documents

Figure 5.9

Jpload Supporting Docume	its *
lease ensure that you upload documentation to the correct lin inal version.	k and select if Draft or
Prospectus	+
Articles of Memorandum	+
Offering Documents	+
Articles of Association/Incorporation	+
Trust Agreement	+
Prospectus/Fund Offering Documents	+
Bulk Upload Form 📀	+

You must upload the following documents:

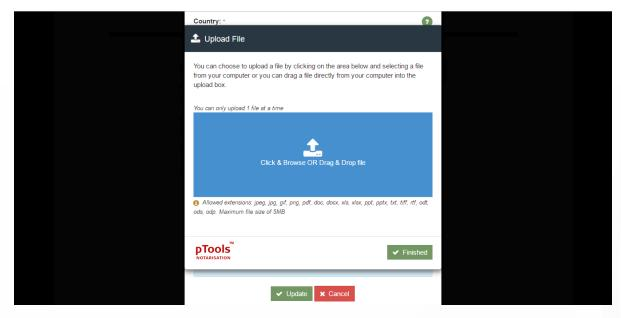
- Prospectus
- Articles of Memorandum
- Offering Documents
- Article of Association/Incorporation
- Trust Agreement
- Prospectus/Fund Offering Documents
- Bulk upload

Click the + sign to the right of each respective document to upload and have it notarised.

Continue to sub-step 60, Document upload (see page 12).

67. Document upload

Figure 5.10



The pTools Notarisation Upload File window will appear.

You may choose to upload by clicking on the blue upload box and selecting a file from your computer or by dragging it directly from your computer into the blue upload box.

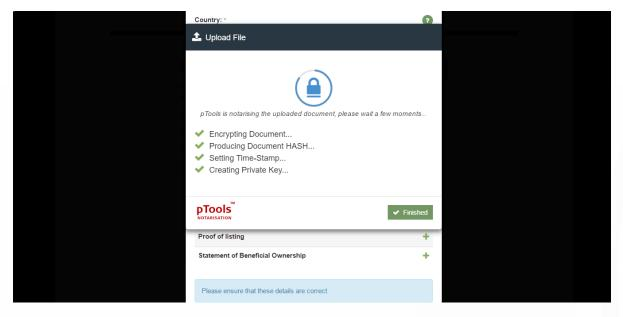
You can only upload one file at a time.

Compatible file extensions: jpeg, jpg, gif, png, pdf, doc, docx, xls, xlsx, ppt, pptx, txt, tiff, rtf, odt, ods, odp.

Maximum file size: 5MB.

68. Secure encryption

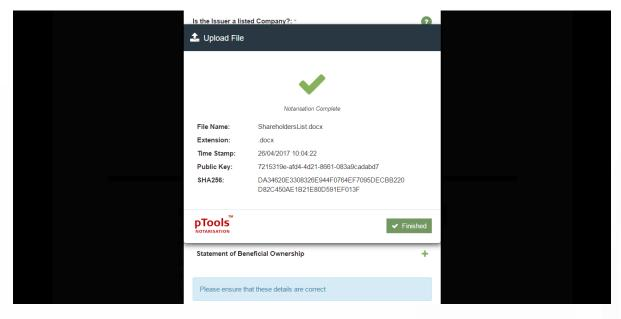
Figure 5.11



pTools Notarisation tool will now encrypt the document, produce a document HASH, set a Time Stamp and creates a Private Key to ensure the highest levels of security.

69. pTools notarisation

Figure 5.12



The pTools Notarisation tool will notify you once the Notarisation is complete.

It includes the file name, the extension type, the Time Stamp, the Public Key and the HASH.

Figure 5.13 – Overview; Uploaded Documents

Upload Supporting Documents *	?
Please ensure that you upload documentation to the correct link and select if D Final version.	raft or
Prospectus Prospectus.docx SHA256 HASH: 208DE102858476379DF7525D4A0CF3881081E84CACF2262624A7CC1F7C6291AC Public Key: 4b5776ab-f1da-4d27-a713-bb14b9ecce50 Draft Final Final	Ŵ
Articles of Memorandum	
ArticlesofMemorandum.docx SHA256 HASH: 42C3F6BCD34D8F4D89584C800CF6C713CD40E10BC8C7EB09F175D6B17830DB0D Public Key: e1e67147-70d8-442a-aa5b-4f826403605d Draft ① Draft ① Final	Û
Offering Documents ^C OfferingDocuments.docx SH4256 HASH: 3E4589AE14DF1CDC132C43C9EF048837AC3A9642566D99332183838D84FD3D28 Public Key: 334ea2a9-4aa9-4742-a9eb-b5ad10feecb7 ^C Draft ^C Final	۵
Articles of Association/Incorporation	
ArticlesofAssociation.docx SHA256 HASH: 1E38BDD24EB582E092897866E6881A39E3C3FDC457ECC7C5DEB17E91F2E9F63C Public Key: 10545109-850d-4c26-84d5-115797c41de5 Draft Draft Final	Û
Trust Agreement	
TrustAgreement.docx SHA256 HASH: B01D01CEEC5A388388CE1456AAEAF5A986D9FA42892D106C57F5E4D4CD292838 Public Key: flaaa710-decb-4110-b70a-f086889d589d Draft The TrustAgreement.docx SHA256 HASH: B01D01CEEC5A388388CE1456AAEAF5A986D9FA42892D106C57F5E4D4CD292838 Public Key: flaaa710-decb-4110-b70a-f086889d589d The TrustAgreement.docx The TrustAgre	Û
Prospectus/Fund Offering Documents	
ProspectusFundOfferingDocuments.docx SHa256 HASH: 69094F0993C3FCFAA3CC365336EDB8574DCFDE00C0ABBEDDE38A9B1DFCF02CF8F Rublic Key: 0589b20f-5aae-4392-9c34-cc53313a8267 Draft Final Final	Û
Bulk Upload Form 👩	
Bulk Upload.xlsx HA256 HASH: 1200369ADA1DAF5A8025C07AE737E18E0D2AABA87B0A9A4A6CA23F9BAF211AFE Public Key: 8278dc58-3544-4798-9b66-336704c9c704 Draft	۵
Final	

F

70. Upload intermediaries' details

Figure 5.14

Intermediaries

Details of professional intermediaries involved with this Issue.

Name	Actions
Sponsor	+
Lead Manager	+
Legal Counsel	+
Auditor	+
Nominated Advisor	+
Listing Agent	+
Other	+

Click the + sign to the right of each respective professional intermediary to begin uploading their details.

71. Intermediary details upload

Figure 5.15

London Stock Exchange PEGASU	i Fill Intermediary Details		
Requestor All liems marked with an aster a	Sponsor Are you / Is your firm members of a Professional Body?: * Yes No Professional Body Name: *	onfirmation	
Y	Membership/Registration Number:		
T	Name: * Occupation: *		

If the intermediary is a member of a professional body, please click the "Yes" radio button. If not, click "No".

If you clicked "Yes", enter the professional body's name and the intermediary's membership/registration number in the fields provided.

Enter their name.

Enter their occupation.

72. Intermediary details upload (continued)

Figure 5.16

Professio	onal Firm Name: *		
Address	Line 1: *		
arked with an aste Address	Line 2:		
Address	Line 3:		
City/Tow	n: *		
E Postal C	ode: *		

Enter their professional firm's name.

Enter their address.

Click "Update".

Figure 5.14

Intermediary Added

A pop-up confirmation, "Intermediary Added", will appear.

Repeat the process as many times as necessary to add other intermediaries.

73. Generating CFI codes

Figure 5.18

	Classification of Financial Instruments (CFI – ISO 10962) Generation*	?
	CFI Code - 2001 Standard	
	III Generate CFI Code	
	CFI Code - 2015 Standard	
	## Generate CFI Code	
Ba	*	Next
PRIVACY AND COOKIE POLICY DISCLAIN	ER ACCESSIBILITY	
	© 2017 London Stock Exchange Group plc. All rights reserved	

Click on the first orange button labelled "Generate CFI Code".

Figure 5.19

Fill In CFI details - 2001 Standard	
CFI Code - 2001 Standard Category: *	confirmation
Group: *	
1 st Attribute / : * Y	
2 nd Attribute / : *	
3 rd Attribute / : *	

The screen to generate the first CFI code will appear, as in Figure 5.19 above.

Figure 5.20

Fill In CFI details - 2001 Standard		
CFI Code - 2001 Standard	ionfirmation	
EQUITIES (E) DEBT INSTRUMENTS (D)	•	
EQUITIES (E) ENTITLEMENTS (RIGHTS) (R) FUTURES (F) OPTIONS (O) OTHERS (MISCELLANEOUS) (M)		
1 st Attribute / : * Y	•	
2 nd Attribute / : *	•	
3 rd Attribute / : *	•	

Select the appropriate category from the drop-down menu.

Figure 5.21

 Fill In CFi details - 2001 Standard 	
CFI Code - 2001 Standard	Confirmation
Category: *	-(4)
en aste	•
Group: *	
4	•
SHARES, I.E. COMMON/ORDINARY (S) PREFERRED SHARES (P)	
Y PREFERRED SHARES (P) Y PREFERENCE SHARES (R) CONVERTIBLE SHARES (C)	
PREFERRED CONVERTIBLE SHARES (F) PREFERENCE CONVERTIBLES SHARES (V)	
UNITS, I.E. UNIT TRUSTS/MUTUAL FUNDS/OPCVM/OICVM (U) OTHERS (MISCELLANEOUS) (M)	
E	
3 rd Attribute / : *	
	-

Select the appropriate group from the drop-down menu.

Figure 5.22

Fill In CFI details - 2001 Standard	Ţ.
Category: * EQUITIES (E)	Confirmation
1 st Attribute / Voting right: *	
NON-VOTING (N) RESTRICTED VOTING (R) ENHANCED VOTING (E)	
3 rd Attribute / Income: *	

Select the appropriate first attribute: voting right from the drop-down menu.

Figure !	5.23
----------	------

Requestor 1** Attribute / Voting right: * VOTING (V) 2 nd Attribute / Redemption: * REDEEMABLE (R) EXTENDIBLE (E) REDEEMABLE/EXTENDIBLE (T) 4 th Attribute / Form: * CFI 2001 code E	tondon	Group: *	
VOTING (V) All hems marked with an ast REDEEMABLE (R) EXTENDIBLE (E) REDEEMABLE/EXTENDIBLE (T) 4 th Attribute / Form: * CFI 2001 code		PREFERRED SHARES (P)	
All terms marked with an att All terms marked with an att REDEEMABLE (R) EXTENDIBLE (E) REDEEMABLE/EXTENDIBLE (T) 4 th Attribute / Form: *		1 st Attribute / Voting right: *	
All items marked with an ass All items marked with an ass REDEEMABLE (R) EXTENDIBLE (E) REDEEMABLE/EXTENDIBLE (T) 4 th Attribute / Form: *		VOTING (V)	
REDEEMABLE (R) EXTENDIBLE (E) REDEEMABLE/EXTENDIBLE (T) 4 th Attribute / Form: * CFI 2001 code		2 nd Attribute / Redemption: *	
EXTENDIBLE (E) REDEEMABLE/EXTENDIBLE (T) 4 th Attribute / Form: *			
CFI 2001 code		EXTENDIBLE (E)	
CFI 2001 code			
CFI 2001 code			
		CFI 2001 code	
		E P V	
Submit ¥ Cancel		✓ Submit ¥ Cancel	

Select the appropriate second attribute: redemption from the drop-down menu.

Figure 5.1

を 一 ダー ダー Stock Exchange		
	1 st Attribute / Voting right: *	
Requestor	VOTING (V)	Confirmation
1-	2 nd Attribute / Redemption: *	- 4
All items marked with an aste	REDEEMABLE (R)	
	3 rd Attribute / Income: *	
g	•	
Y	FIXED RATE INCOME (F) CUMULATIVE, FIXED RATE INCOME (C) PARTICIPATING INCOME (P) CUMULATIVE, PARTICIPATING INCOME (Q) ADJUSTABLE RATE INCOME (A) NORMAL RATE INCOME (N)	
	CFI 2001 code	
	E P V R	
	✓ Submit X Cancel	

Select the third attribute: income from the drop-down menu.

Figure 5.25

	1 st Attribute / Voting right: *	
Requestor	VOTING (V)	 Ionfirmation
1-	2 nd Attribute / Redemption: *	- 4
All items marked with an aste	REDEEMABLE (R)	•
	3 rd Attribute / Income: *	_
e	FIXED RATE INCOME (F)	•
	4 th Attribute / Form: *	
Y		
	BEARER (B) REGISTERED (R)	
r E	BEARER/REGISTERED (N) BEARER DEPOSITORY RECEIPT (Z) REGISTERED DEPOSITORY RECEIPT (E.G. ADR) (A)	•
	✓ Submit ¥ Cancel	


Select the fourth attribute: form from the drop-down menu.

Figure	5.26
--------	------

	1 st Attribute / Voting right: *	
Requestor	VOTING (V)	Tonfirmation
1-	2 nd Attribute / Redemption: *	- 4
All items marked with an aste	REDEEMABLE (R)	•
	3 rd Attribute / Income: *	
	FIXED RATE INCOME (F)	▼
	4 th Attribute / Form: *	
Y	BEARER (B)	▼
	CFI 2001 code	
T	E P V R F B	
	✓ Submit ≭ Cancel	

Note the CFI 2001 Code that has been generated. Click "Submit".

Figure 5.27



Note that the first CFI code has been populated as demonstrated in Figure 5.27 above.

Click the second orange button labelled "Generate CFI Code" and repeat the process outlined from sub-steps 73 (Figure 5.18 on page 20) to 81 (Figure 5.26 on page 28) as many times as necessary to generate all your CFI codes.

83. Once CFI codes have been generated

Figure 5.28

Your CFI codes have now been generated.

84. Add new security

Figure	5.29
--------	------

London Stock Exchange	PEGASUS	Online ISIN Application Form					Ĩ
	Requestor	Issuer	Security	Con			
	1	2	3	 (4		
All items	marked with an asterisk(*)	are mandatory		 		_	
	SE(URITIES					
	SEC	URITIES					
	Secu	rity Name					
	Prefe	rence Shares/Preferred Stock 1		×			
	Add A	another Security					
Add new se	ecurity						

Up to five securities can be included in the submission.

Repeat Step 3 up to four more times to add up to four additional securities.

Click the blue button labelled "Add Another Security" to add additional securities to your application.

Securities that will be included in the submission are listed under the progress tracker as illustrated in Figure 5.29 above.

85. Terms & conditions

Figure 5.30

	SECURITIES	
	Security Name	
	Preference Shares/Preferred Stock 1	
	Preference Shares/Preferred Stock 2	
	Add Another Security	
_		
	Terms & Conditions * London Stock Exchange Pic ("LSE") acting in its capacity as the National	
	Numbering Agency ("NNA") for the United Kingdom and a Full member of the Association of National Numbering Agencies ("ANNA") is the sole issuer of Great Britain (GB), Jersey (JE), Guernsey (GG) & the Isle of Man (IM) International Securities Identification Numbers (ISINs) pursuant to ISO 6186.	
	LSE shall conduct appropriate due diligence on any request for an ISIN. The determination of whether a security is eligible for an ISIN and whether the requester has supplied appropriate documentation shall be made by LSE in its sole discretion and any such determination shall be final. LSE shall have no liability in connection with a determination that a security is or is not eligible for an ISIN. The allocation of an ISIN to a particular security is not intended to be and should not be construed as an endorsement of such security, or an opinion as to the legal validity of such security.	
	LSE does not guarantee the accuracy, adequateness or completeness of any data associated with the ISIN and shall not be liable or responsible for any errors or omissions or for the results obtained from the use of any ISIN. By submitting a request for an ISIN, the applicant: (a) warrants that it has the legal authority to request an identifier on behalf of the issuer of the security that is the subject of the ISIN; (b) warrants that all information supplied shall be true and correct in all material respects; and (c) acknowledges and agrees to this disclaimer.	
	I accept the Terms & Conditions	

Tick the box to accept the Terms & Conditions.

Click on the green button labelled "Complete ISIN Submission" to submit the application.

86. ISIN application submission

Figure 5	5.31			
		I accept the	Terms & Conditions	
			processing your application, please wait	
		Back	Complete ISIN Submission	
	Validati	on Successful		

A processing wheel will appear to indicate that the ISIN submission has been made.

A confirmation pop-up, "Validation Successful", will appear temporarily to indicate that your submission has been processed successfully.

87. Confirmation page

Figure 5.32

London Stock Exchange	PEGASUS	Online ISIN Application Form			Ī
	Requestor	Issuer	Security	Confirmation	
	1	2	3	4	
_					
	Thank you	for submitting a	in ISIN applica	ation	
	Submitted: 26/04/2				
Y		of your ISIN application below:			
	Requestor Issuer			• •	
	Security 1			• •	
	Security 2			(•)	
			🖄 Download as PDF	Submit New ISIN	
				Submit New ISIN	
PRIVACY AND COOKIE POLIC	CY DISCLAIMER ACCESSI	BILITY			
		© 2017 London Stock Exchange	Group plc. All rights reserved		

You will be directed to a new page, thanking you for submitting an ISIN application.

The Progress Tracker is complete.

Click the yellow + sign on the dark blue buttons, to expand the corresponding headings and review in more detail. In order to download the ISIN application as a PDF, click the blue button labelled "Download as PDF".

88. PDF download

Figure 5.33

Submitted: 26	••••	
	es, this may take up to 30 seconds	
This screen will dis	sappear when your files are ready.	+

Once you've clicked "Download as PDF", you'll see a loading screen as illustrated in Figure 5.33 above.

89. PDF download (continued)

Figure 5.34

	1 2 3 4	
	Thank you for submitting an ISIN application	
	Submitted: 26/04/2017 ID: ISIN507 You can view details of your ISIN application below:	
	Requestor	
	Security 1	
	Security 2	
ISIN-Application-Dpdf		Show all

You can now access the PDF of the ISIN application in the bottom left-hand corner of the screen, as illustrated in Figure 5.34 above. It can also be accessed in your downloads.

Keep this file for your records.

Congratulations – your ISIN application is now complete.



LSG2681438/12-22