SOLUTION OVERVIEW

FTSE Target Exposure Factor Indexes

Designed to minimize off-target factor exposures



Overview

The FTSE Target Exposure Factor Indexes provide investors with the ability to pursue a variety of explicit factor exposures, while reducing exposure to unwanted factors and controlling market, country and industry active bets.

The indexes are part of the FTSE Global Factor Index Series and employ FTSE Russell's well-established Tilt-Tilt methodology. The "bottom up" rules based methodology successively applies tilts to capture targeted exposures and applies corrective tilts to neutralize and/or minimize all off target exposures. The strength of each tilt is varied at each rebalance, to achieve specific exposure targets through time. Exposure outcomes are therefore flexible and may be combined to cater to specific investor objectives.

Features

- The indexes are designed to target specific levels of factor exposure in a rulesbased and investable format
- The Tilt-Tilt methodology provides index factor exposure in a more controlled manner, while balancing concerns about liquidity, capacity, diversification and turnover
- Eligible securities of each factor index are the constituents of the relevant FTSE Russell index universe such as FTSE-All World Index or Russell 1000® Indexes, respectively
- The indexes are also customizable any underlying universe can be used, and a range of different factor tilt combinations and other screens can be applied

Results

- Reduction of off-target exposure; a key cause of implementation shortfall
- Ability to set market beta country and industry neutrality
- Allows creation of 'Pure' single factor indexes with reduced exposure to offtarget factors and to un-rewarded risk
- Multi-factor combinations can help mitigate investment cyclicality by diversifying across several factors
- Specific exposure magnitudes enable investors to form reasonable tracking error expectations
- Potential for improvement in risk adjusted index outcomes



Available indexes

Pure Single Factor Indexes*

- Russell 1000 Pure Single Factor Indexes
- China A Free Pure Single Factor Indexes
- Russell 2000 0.4 Quality Target Exposure Factor Index

Multi-Factor Indexes*

- FTSE All-World Target Exposure Qual/Vol Factor Index
- FTSE All-World Comprehensive Target Exposure Factor Index
- FTSE All-World Comprehensive High Target Exposure Factor
- FTSE Developed Comprehensive Target Exposure Factor Index
- FTSE Developed Comprehensive High Target Exposure Factor Index
- Russell 1000 Comprehensive Target Exposure Factor Index
- Russell 1000 Comprehensive High Target Exposure Factor Index
- FTSE Emerging Comprehensive Target Exposure Factor Index
- FTSE China A Free High Target Exposure Factor Index
- Russell 1000 Comprehensive Equal Factor Risk Contribution Target Exposure Index
- FTSE Developed ex US Comprehensive Equal Factor Risk Contribution Target Exposure Index

Factors at a glance

QUALITY	SIZE	
VALUE	MOMENTUM	
VOLATILITY	FTSE Target	
Exposure		

The factors

A factor is a stock characteristic that is important in explaining a security's risk and return. The FTSE Target Exposure Factor Indexes reference five equity factors, each of which is supported by academic research, with strong theoretical explanations as to why the factor historically has provided a premium.

- Factor-based investing is premised on the ability to identify factors that are expected to earn a positive premium in the future (i.e. factor exposures which are compensated)
- Factors tend to exhibit low correlation with one another, which means they may perform differently in different parts of the market cycle
- FTSE Russell's factors represent common factor characteristics supported by a body of empirical evidence across different aeographies and time periods

^{*}See individual Methodology Overviews for more information

Factor premia and definitions

Factor	Description	Definition
QUALITY SIZE VALUE MOMENTUM VOLATILITY	The Quality Premium: Higher quality companies tend to demonstrate higher performance than lower quality companies. Quality tilts: Can help capture companies with the ability to consistently generate strong future cash flows, while limiting exposures to stocks that are unprofitable or highly leveraged.	Composite of profitability, efficiency, earnings quality and leverage.
QUALITY SIZE VALUE MOMENTUM VOLATILITY	The Size Premium: Smaller companies tend to demonstrate higher performance than larger companies. Size tilts: Can help capture excess returns of smaller companies relative to their larger counterparts.	Log of full market cap.
QUALITY SIZE VALUE MOMENTUM VOLATILITY	The Value Premium: Stocks that appear cheap tend to perform better than stocks that appear expensive. Value tilts: Can help capture exposures at a reasonable price relative to their fundamentals.	Composite of cash flow, earnings and country relative Sales: Price Ratio.
QUALITY SIZE VALUE MOMENTUM VOLATILITY	The Momentum Premium: Stock performance tends to persist, either continuing to rise or fall. Momentum tilts: Can lead to the selection of companies with strong recent performance, with the expectation that this will continue to produce short term excess returns in the future.	Cumulative 11 month return.
QUALITY SIZE VALUE MOMENTUM VOLATILITY	The Low Volatility Premium: Stocks that exhibit low volatility tend to perform better than stocks with higher volatility. Low volatility tilts: Can help capture companies with a historically lower risk (and higher return) profile relative to higher risk counterparts.	Standard deviation of 5 years of weekly local total returns.

Target Exposure Factor Index construction process



Calculate Z-Scores and S-Scores

- Assign a 'raw' value to a given characteristic for each stock in the underlying index
- Normalize and truncate outliers to get Z-scores
- Z-scores are then mapped to S-scores using the exponential function:

$$S_{Val} = \text{Exp}[Z_{Val}]$$



Weights - The Multiple Tilt

- The general expression for weights is given by:

$$W_{T} = W_{Mcap} \times \underbrace{S_{Val}^{n} \times ... \times S_{Mom}^{p}}_{Factor} \times \underbrace{S_{Res}^{q} \times ... \times S_{Em}^{r}}_{ESG} \times \underbrace{S_{Beta}^{s}}_{Beta} \times \underbrace{S_{Country}^{t} \times S_{Industry}^{u}}_{Country \& Industry}$$

- Where W_T are the weights in the final index, W_{Mran} are market capitalization weights and n,...,u are the strengths of the tilts
- Weights are normalized to add up to 1



Specify Targeted Objectives

- Factor objectives are given as a set of Exposure Targets which are measured in Z-Score units, that is units of cross-sectional standard deviation of the factor characteristics
- Country and industry objectives are stated as a targeted set of active weights that satisfy upper and lower bounds
- Beta, capacity, turnover, maximum stock weight objectives may also be set
- Incorporate ESG objectives if part of strategy



Find the Tilt Strengths in Step 2 that satisfy the Targets set in Step 3

- This is done by solving a set of simultaneous equations for the tilt strengths (one for each targeted quantity)
- Relaxation rules are applied when a solution cannot be found or when the proposed set of weights drop below a given degree of diversification

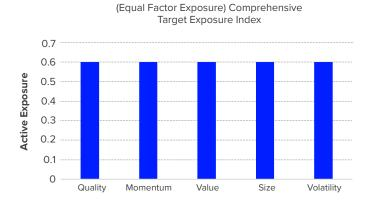


Final Weights

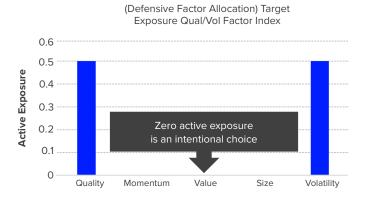
- The factor tilt strengths n,...,u vary from rebalance to rebalance
- The resulting weights will satisfy all targeted objectives simultaneously

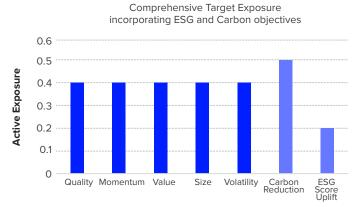
Target Exposure Factor implementation examples

- Allows precise factor control at rebalance
- Avoids unintentional factor exposures that lead to Implementation Risk
- Can incorporate other factor exposure characteristics such as:
 - Beta neutrality
 - Industry neutrality
 - Country neutrality
 - Carbon Reduction
 - ESG Score Uplift









Information for illustrative purposes only

Disclaimer

© 2025 London Stock Exchange Group plc and its applicable group undertakings (the "LSE Group"). The LSE Group includes (1) FTSE International Limited ("FTSE"), (2) Frank Russell Company ("Russell"), (3) FTSE Global Debt Capital Markets Inc. and FTSE Global Debt Capital Markets Limited (together, "FTSE Canada"), (4) FTSE Fixed Income Europe Limited ("FTSE FI Europe"), (5) FTSE Fixed Income LLC ("FTSE FI"), (6) The Yield Book Inc ("YB") and (7) Beyond Ratings S.A.S. ("BR"). All rights reserved.

FTSE Russell* is a trading name of FTSE, Russell, FTSE Canada, FTSE FI, FTSE FI Europe, YB and BR. "FTSE*", "Russell*", "FTSE Russell*", "FTSE4Good*", "ICB*", "The Yield Book*", "Beyond Ratings*" and all other trademarks and service marks used herein (whether registered or unregistered) are trademarks and/or service marks owned or licensed by the applicable member of the LSE Group or their respective licensors and are owned, or used under licence, by FTSE, Russell, FTSE Canada, FTSE FI, FTSE FI Europe, YB or BR. FTSE International Limited is authorised and regulated by the Financial Conduct Authority as a benchmark administrator.

All information is provided for information purposes only. All information and data contained in this publication is obtained by the LSE Group, from sources believed by it to be accurate and reliable. Because of the possibility of human and mechanical error as well as other factors, however, such information and data is provided "as is" without warranty of any kind. No member of the LSE Group nor their respective directors, officers, employees, partners or licensors make any claim, prediction, warranty or representation whatsoever, expressly or impliedly, either as to the accuracy, timeliness, completeness, merchantability of any information or of results to be obtained from the use of FTSE Russell products, including but not limited to indexes, data and analytics, or the fitness or suitability of the FTSE Russell products for any particular purpose to which they might be put. Any representation of historical data accessible through FTSE Russell products is provided for information purposes only and is not a reliable indicator of future performance.

No responsibility or liability can be accepted by any member of the LSE Group nor their respective directors, officers, employees, partners or licensors for (a) any loss or damage in whole or in part caused by, resulting from, or relating to any error (negligent or otherwise) or other circumstance involved in procuring, collecting, compiling, interpreting, analysing, editing, transcribing, transmitting, communicating or delivering any such information or data or from use of this document or links to this document or (b) any direct, indirect, special, consequential or incidental damages whatsoever, even if any member of the LSE Group is advised in advance of the possibility of such damages, resulting from the use of, or inability to use, such information.

No member of the LSE Group nor their respective directors, officers, employees, partners or licensors provide investment advice and nothing in this document should be taken as constituting financial or investment advice. No member of the LSE Group nor their respective directors, officers, employees, partners or licensors make any representation regarding the advisability of investing in any asset or whether such investment creates any legal or compliance risks for the investor. A decision to invest in any such asset should not be made in reliance on any information herein. Indexes cannot be invested in directly. Inclusion of an asset in an index is not a recommendation to buy, sell or hold that asset nor confirmation that any particular investor may lawfully buy, sell or hold the asset or an index containing the asset. The general information contained in this publication should not be acted upon without obtaining specific legal, tax, and investment advice from a licensed professional.

The information contained in this report should not be considered "research" as defined in recital 28 of the Commission Delegated Directive (EU) 2017/593 of 7 April 2016 supplementing Directive 2014/65/EU of the European Parliament and of the Council ("MiFID II") and is provided for no fee.

Past performance is no guarantee of future results. Charts and graphs are provided for illustrative purposes only. Index returns shown may not represent the results of the actual trading of investable assets. Certain returns shown may reflect back-tested performance. All performance presented prior to the index inception date is back-tested performance. Back-tested performance is not actual performance, but is hypothetical. The back-test calculations are based on the same methodology that was in effect when the index was officially launched. However, back-tested data may reflect the application of the index methodology with the benefit of hindsight, and the historic calculations of an index may change from month to month based on revisions to the underlying economic data used in the calculation of the index.

This document may contain forward-looking assessments. These are based upon a number of assumptions concerning future conditions that ultimately may prove to be inaccurate. Such forward-looking assessments are subject to risks and uncertainties and may be affected by various factors that may cause actual results to differ materially. No member of the LSE Group nor their licensors assume any duty to and do not undertake to update forward-looking assessments.

No part of this information may be reproduced, stored in a retrieval system or transmitted in any form or by any means, electronic, mechanical, photocopying, recording or otherwise, without prior written permission of the applicable member of the LSE Group. Use and distribution of the LSE Group data requires a licence from FTSE, Russell, FTSE Canada, FTSE FI, FTSE FI Europe, YB, BR and/or their respective licensors.

About FTSE Russell

FTSE Russell is a leading global provider of index and benchmark solutions, spanning diverse asset classes and investment objectives. As a trusted investment partner we help investors make better-informed investment decisions, manage risk, and seize opportunities.

Market participants look to us for our expertise in developing and managing global index solutions across asset classes. Asset owners, asset managers, ETF providers and investment banks choose FTSE Russell solutions to benchmark their investment performance and create investment funds, ETFs, structured products, and index-based derivatives. Our clients use our solutions for asset allocation, investment strategy analysis and risk management, and value us for our robust governance process and operational integrity.

For over 35 years we have been at the forefront of driving change for the investor, always innovating to shape the next generation of benchmarks and investment solutions that open up new opportunities for the global investment community.

To learn more, visit learn more, visit learn-more, visit <a h

EMEA +44 (0) 20 7866 1810

Asia-Pacific

North America +1 877 503 6437

Hong Kong +852 2164 3333 Tokyo +81 (3) 6441 1430 Sydney +61 (0)2 7228 5659

